

ENTERPRISE CITY

SCHOOL SYSTEM SNAPSHOT: 2020 EDITION*
P.O. Box 311790 | Enterprise, AL 36331 | (334) 347-9531

Superintendent Board Members **Gregory Faught**

Robert Doerer, Michael R. Clark, Rodrick Caldwell, Dr. Daniel Whitaker, Martha Williams

By the Numbers

	Schools ¹	9
Ų,	Students/ADM ²	7,028
×	Free & Reduced Lunch	45%
	Community Eligibility Program	31%
	Number of Route Buses ³	67
	State-Funded Buses ⁴	100%
	Students Bused	3,195
Å	Full-Time Employees	801
'11	Teachers	414
	Principals/ Assistant Principals	22
	Counselors	13
	Librarians	10
	Other Certified Employees	26
	Support Personnel	316

¹ Schools with enrollment, including Alternative and Career Technical Education



\$4,509,040

Cost of One Month's Operation 5

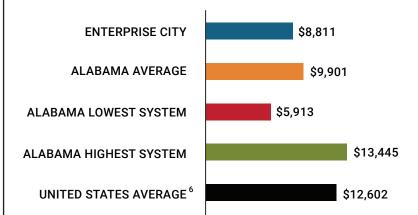


2.51

Number of Months Reserve Balance

Compare Your School System

Total Per-Pupil Expenditures (PPE)



Enterprise City

Per Pupil Expenditures

Federal PPE Rank ______ 114
State PPE Rank _____ 110

Local PPE Rank _____73



Per Pupil Expenditures among 137 systems

OVERALL SYSTEM RANK 122

 $^{^{\}rm 2}$ Average Daily Membership

 $^{^{\}rm 3}$ Data collected in FY16 and used for FY18 funding

 $^{^{\}rm 4}$ Percent of school system bus fleet renewal eligible for state funding

⁵ Calculation excludes Transportation Fleet Renewal and Public School Fund Capital Outlay

 $^{^{\}rm 6}$ 2017-2018 NEA Rankings of the States

School System Revenue

How was your school system funded?¹

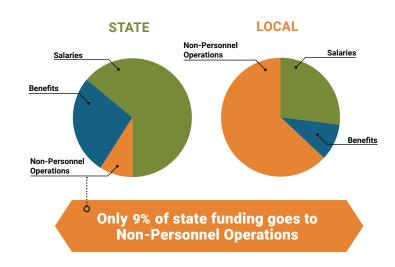


School System Spending

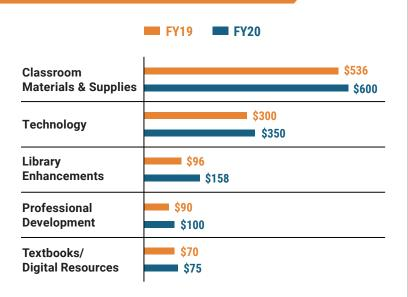
How did your school system spend state & local dollars?¹

	STATE SPENDING ^{2,3}	LOCAL SPENDING ²
Salaries	\$28,332,202	\$3,172,588
Benefits	\$11,576,204	\$1,220,380
Non-Personnel Operations	\$3,730,347	\$7,540,833
TOTAL	\$43,638,753	\$11,933,800

Revenues and expenditures may contain nominal variances



Instructional Support



Educational Advancement & Technology Fund



⁴These one-time supplemental funds may be used for repairs and deferred maintenance, classroom instructional supplies, insurance for facilities, transportation, technology and school safety measures.

System Debt

TOTAL DEBT 5 DEBT PER STUDENT \$12,467,554 \$1,774

⁵The debt totals in system audit reports may differ due to audit adjustments



Sally Smith, J.D. *Executive Director*

Lissa Tucker, J.D.Director of Government Relations

43 South Jackson Street Montgomery, Alabama 36104

1-800-562-0601 | AlabamaSchoolBoards.org

² Does not include debt service or capital outlay

³ Includes 10-mill match